

ecosmort



We're Opening the Doors to a New Generation...

ATTE ATTOR

Q

# The ECO SMART STATION<sup>™</sup> will Change the Future of Pump Control Panels...

Revolutionary in design, the new **ECO SMART STATION**<sup>™</sup> control system provides a safe, simple, energy efficient solution for optimum pump control in municipal lift station applications.

The **ECO SMART STATION**<sup>™</sup> uses the latest technology in VFD, microprocessor based controller, data storage and communication capabilities available.

This pre-engineered solution is available in 29 models, from 10HP to 100HP.

The **ECO SMART STATION**<sup>TM</sup> is housed in the innovative, multiple compartment **ARC ARMOR**<sup>TM</sup> **Enclosure**, reducing the risk of injury resulting from electric shock and exposure to arc flash. The control and power circuitry are isolated in separate compartments, preventing unnecessary operator exposure to high energy circuits and potential arc flash conditions.



### Arc Flash

Arc Flash in an industrial control panel can occur when there is an ample voltage supply present in the panel. If a situation occurs to allow an accelerated fault to ground, an arc flash can occur.

With 5-10 arc flash incidents occurring per day, arc flash is a leading cause of death and burn accidents for maintenance staff when servicing electrical control panels in North America today. Onsite damages caused by an arc flash incident include: OSHA citations or fines, down time, loss of revenue and equipment damage. In worst case scenarios, arc flash may result in long term disability or even death thereby having a significant impact on the liability of the municipality.

Arc flash events usually occur in less than 0.2 seconds, and can create:

- Intense heat
- Thermo-acoustic shock wave
- Molten metal
- Hot shrapnel that can pierce a body
- Blinding light
- Toxic smoke
- Contact with energized components

#### ECO SMART STATION™ Control System p.2

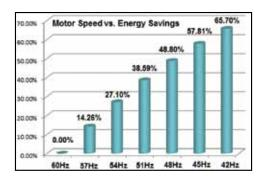
# **Energy Efficiency**

Energy and maintenance expenses for a typical pumping system can add up to be more than 65% of the total life cycle cost. Therefore, energy efficiency is a critical factor when investing in new equipment or simply retrofitting existing control systems. With the **ECO SMART STATION™** control system, up to 30% energy savings is achievable.

#### How Does the Energy Savings Work?

The Affinity Laws define the relationship between pump speed (n) and power (P), where **P2 = P1 (n2 / n1)**<sup>3</sup>

Motor speed (n) in RPM can be controlled with the use of Variable Frequency Drives (VFDs), where **n = (120 x Hz)/Poles** 



The graph shown here illustrates how a small reduction in pump speed will result in considerable energy savings.

The **EnergyView™ Controller** with the **kW Logix™ Software** uses an "Efficiency Auto-Tune" algorithm that searches for the pump speed (Hz) that will consume the least amount of energy per gallons of liquid pumped (W/GPM). The flow (GPM) is calculated from the level changes, tank dimensions, fill times and discharge times. A flow meter is not needed. The pump motor

power (W) is monitored by the VFDs and transmitted to the controller. No power meters are required. The autotune program also takes into account the reduction in flow and head characteristics of the pump resulting from speed reductions to determine the Best Efficiency Frequency (BEF).

When the Best Efficiency Frequency (BEF) is found, the pumps will operate at that speed during every cycle. This mode of operation (ECO mode) is very efficient during low and normal in-flow to the station.



ECO (fx) Setup


## Cycle Operation or Constant Level Operation?

During high in-flow operation (peak hours), it is more efficient to operate in a proportional-integralderivative control mode (PID mode) other than cycling the pump ON and OFF. **kW Logix™ Software** recognizes high in-flow conditions and automatically switches the operation mode from ECO mode to PID mode. During PID operation the pump speed is controlled to match the incoming flow and maintain a constant wet well level. When the in-flow returns to normal, the operation returns to a cycle based mode (ECO mode) of operation automatically.



#### **Controller Overview**

The Energy View<sup>™</sup> Controller is powered by kW Logix<sup>™</sup> Software. The color touch screen HMI has the ability to provide level control, pump alternation, flow monitoring, data logging, alarm logging and historical trending. The controller comes equipped with a SD memory card for data storage and download and can connect through multiple communication streams for remote monitoring and control.



Main Screen

#### Features:

- 6 inch, color touch screen
- LED backlit, sunlight readable
- Intuitive menu navigation
- Simple setup and operation
- Battery back up
- Continuous level monitoring
- Flow monitoring
- Power monitoring
- Motor current monitoring
- Pump speed control
- Pump efficiency monitoring (W/GPM)

- Pump efficiency Auto-Tuning (lowest W/GPM)
- Automatically switches to PID mode during high in-flow situations
- Automatic alternation
- Multiple password protection
- Pump low efficiency alarm
- Pump over temperature and seal fail monitoring
- Pump dry run protection
- Data logging on SD memory card



#### Simple

The HMI display is very simple to use, intuitive and easy to read in various weather and light conditions, including direct sunlight.

#### **Communication Options:**

- I-LINK<sup>®</sup> Web based monitoring system
- Dial up modem (Sixnet)
- Protocol converter Red Lion model DSPLE
- Auto dialer
- GSM/GPRS cellular modem communication, includes:
  - SMS messaging
  - Remote access

### **Cost Effective**

The ECO SMART STATION<sup>™</sup> is designed to offer a superior solution at a competitive price. Many government agencies and utilities offer rebate programs to promote energy efficient solutions such as the ECO SMART STATION<sup>™</sup>. Rebates are in addition to the energy savings resulting directly from using an energy efficient solution such as the ECO SMART STATION<sup>™</sup>.

### Pre-Enginnered

With the pre-engineered **ECO SMART STATION**<sup>™</sup> electrical schematics, mechanical drawings, bill of materials, component cut sheets, specifications, operation manuals and installation manuals are made available by your Control Solutions Provider.





ECO SMART STATION™ Control System p.6

Zone 1: Service Entrance Compartment

#### Zone 3 - Controls Compartment

Operator Safety Zone: Contains only low voltage circuits (120VAC or lower only), therefore minimal PPE is required.

## Zone 4 – Skirt Compartment

Gas Isolation Zone: Provides gas isolation from wet well in wastewater lift station applications.

For more information on the **ARC ARMOR™ Enclosure**, visit www.ArcArmorEnclosure.com.

compartment **ARC ARMOR™ Enclosure**, reducing the risk of injury resulting from electric shock and exposure to arc flash.

## Zone 1 - Service Compartment

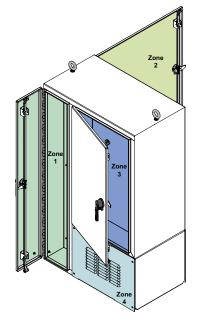
Danger Zone: This zone contains dangerous arc flash potential and the risk of electrical shock. Workers may require Personal Protective Equipment (PPE) when entering. "Lockout/Tagout" is supported.

## Zone 2 - MCC Compartment

Danger Zone: When Zone 1 is energized, workers cannot gain access to Zone 2, thereby reducing accidental exposure to arc flash. "Tagout/Lockout" is also supported.

Zone 2: MCC Compartment

Zone 3: Controls Compartment



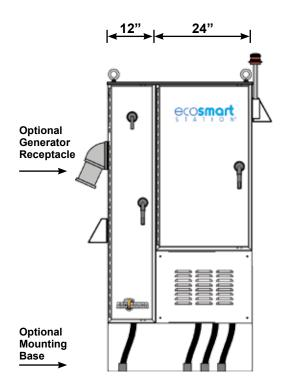


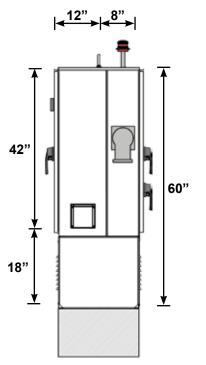




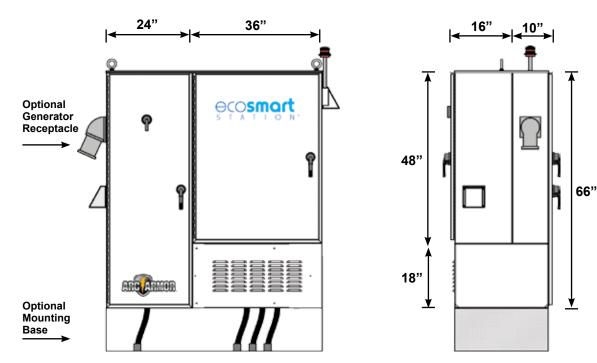
## **ECO SMART STATION™ Enclosure Overview**

#### Size 1 Overall Dimensions: 60"H x 36"W x 20"D





Size 2 Overall Dimensions: 66"H x 60"W x 26"D





Visit EcoSmartPanel.com for more information. We are proud members of these national industry associations:















WWW.PRIMEXCONTROLS.COM

Ashland, OH Clearwater, FL Detroit Lakes, MN Milford, OH 800-363-5842 800-349-1905 888-342-5753 513-831-9959